Synapse Vision Document

Michael Kellen

The Problem

The past two decades have seen an amazing exponential growth in the availability of genetic and other important biomolecular data fueled by incredible advances in measurement technologies. These breakthroughs have resulted in an increasing amount of money spent on research by industry and research papers written by academia. However, despite a few examples of block-buster drugs, we have not witnessed a rapid improvement in the treatment of many significant human diseases. Indeed, the numbers of new drugs approved by the FDA has actually declined over this same period.

A fundamental reason improvement in clinical outcomes does not match the pace of biological data production is that the analysis and interpretation of this data remain largely an individual activity limited by the bandwidth of an individual scientist. Pharmaceutical R&D pipelines, and even many precommercial research programs, consist of a series of handoffs among individual scientists with different areas of expertise. In our experience, the ability to access, understand, reformat, and reuse data, analysis methods, or models of disease is a significant rate-limiting step in research progress, even within the confines of a single company or research institution. Additionally, much of the relevant data to answer a particular research question is spread among multiple public and private repositories. Because each pharmaceutical company and academic group protects their own data, the end result is enormous duplication of effort and missed opportunities across the industry as a whole.

Solution Strategy

Is there a better way to do research? Compare the situation in pharmaceuticals to the technology industry. In that industry Moore's Law, an exponential increase in basic compute power, is successfully translated into a wealth of new product launches every year. Here, some of the most widely-used software projects in the world are open source, including the Android operating system, the Apache web server, and the MySQL and PostgreSQL databases. Furthermore, the successes of these open-source projects have not killed off large corporations. Rather, by making some commonly-needed basic infrastructure available at little to no cost, open source software has lowered the barrier to entry to the industry as a whole, and seeded innovation as entire new businesses (Facebook, Twitter, etc.) spring up by innovating on top of this open base.

Additionally, in the software industry it is increasingly easy for large and distributed development teams to manage their development efforts using standardized infrastructure and tools. Currently, the trend is for software teams to outsource the hosting of code and supporting resources to organizations dedicated for this purpose (e.g. SourceForge, GitHub, Google Code, Atlassian). The tools provided by these sites (e.g. version control, bug tracking, wikis, automated build systems) let developers anywhere start a software development project and instantly access many supporting tools, and are used by open-source and professional software engineering teams alike. The success of many open-source development

projects demonstrates that even highly distributed and decentralized teams can effectively collaborate on complex and large-scale projects given an appropriate collaboration framework.

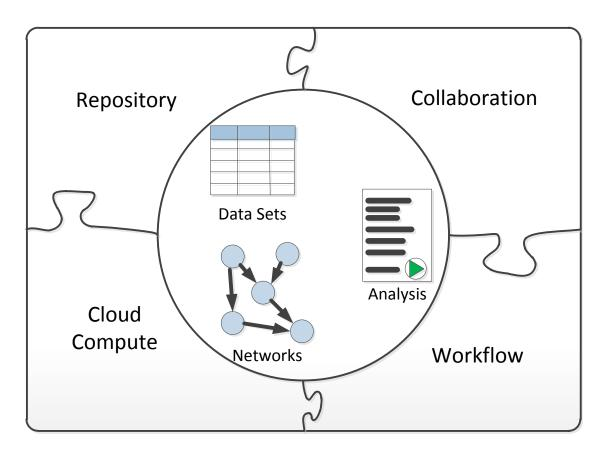
Obviously, there are some fundamental reasons why the pharmaceutical industry cannot simply copy the tech industry: the high cost and inaccessibility of experimental biology and the complexity of the regulatory environment make for a substantially different environment. However, when it comes to the analysis of large-scale biological data sets, particularly in areas of basic research not directly related to the performance of a particular proprietary compound, big Pharma could stand to act a bit more like Silicon Valley. If Netflix can put data on which people like which movies into the public domain to improve the methodology of their recommendation engine, why can we not do the same for (suitably deidentified and protected) human health data for a far more important purpose?

Sage Bionetworks' mission is to catalyze a cultural transition from the traditional single lab, singlecompany, and single-therapy R&D paradigm to a model based on broad precompetitive collaboration on the analysis of large scale data in medical sciences. If this were to happen it would benefit future patients through improved treatments to diseases. It would benefit society as a whole through reduced costs of health care. It could even benefit the pharmaceutical industry, which is struggling to replace the revenue lost as old medicines go off patent production, by seeding increased innovation in the sector. Sage Bionetworks is actively engaged with academic, industrial, government, and philanthropic collaborators in developing solutions to these issues.

The technology component of Sage's solution strategy is Synapse, an informatics platform for open datadriven science. Synapse will provide support for Sage Bionetwork's own research initiatives, but more importantly serve as a public resource for the broader scientific community. Although Sage does have some limited ability to create top-down pressure to drive people towards a platform (e.g. by influencing publishers' or funders' requirements), it is illustrating that open source code repositories do not grow by mandate. They grow because individual development teams are more effective when they let somebody else create, host, and maintain both this infrastructure and their own project code, and when development team members can easily build on each other's work in a shared environment. Sage platform developers must aim to create a product useful enough that early-career scientists would actually choose to use it on their own volition, regardless of any top-down push from senior researchers.

Some of the basic pieces to create the technology infrastructure to support this mission already exist. A large number of repositories provide access to a wealth of biological data from a variety of studies (dbGaP, GEO, etc). A large number of tools are freely available that provide mechanisms to analyze common data formats (Bioconductor, Galaxy, etc). The leading computational biology groups can pull together multiple datasets and tools into sophisticated analysis pipelines that allow them to construct models that predict biological behavior, although this methodology is still at a relatively immature state.

However, the only way you can typically learn what these scientists has done is through a journal article that describes the work in a manner most often wholly inadequate to reproduce the analysis or apply it to a new project. What is missing is a place where biological data scientists can collaborate on these analysis projects in real-time and across organizational boundaries, a place where young investigators can actively learn methods from the leading scientists in the field by seeing exactly what was done, and a place where relevant data, tools, and models are brought into a single shared space with sufficient compute resources to support modern biological data analysis.



Catalyzing a transformation to truly collaborative research requires that the platform help scientists solve a series of problems that impede truly collaborative work today:

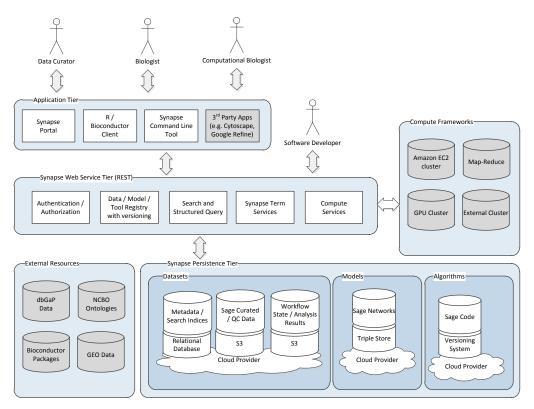
- Finding and using relevant data Frequently today scientists have difficulty just tracking down and gaining access to resources created by others, even within the confines of the same organization. Even when data is available, ~75% of the work of an analysis project is spent understanding data structures and preprocessing data for analysis. Synapse provides ways to not only make data discoverable, but push data to leverage common formats, controlled vocabularies, and annotation standards that allow data to be described and exposed to analysis unambiguously.
- 2. Understanding analysis workflows Synapse accounts for the fact that much research is experimental and ad hoc in nature, and that hardened analysis methods only emerge over time. Tracking who has run what version of code on what version of the data in a project is the key to reproducible, and therefore improvable, research.
- 3. **Supporting genome-scale analysis** Analyzing datasets with information on whole genomes is currently limited to those with access to large computational resources and significant IT support. Synapse makes cloud computing technologies accessible to scientists.
- 4. **Forming and maintaining productive collaborations** When in doubt, scientists tend to start from scratch on a project rather than take work in an unknown state. The platform must help scientists track what work has already been done in a particular area and help create and sustain collaborations.

Software Architecture

To support the vision described above, a variety of types of users will need to interact with Synapse for different purposes. Initially the Synapse system will be focused on supporting the statistical or computational biologist power users in manipulating clinical and genomics data sets. We also expect our target users to be already proficient using data analysis tools, and to want to continue using those tools to actually work with data. We have chosen this group as our initial focus area because:

- These users are not well served by existing bioinformatics tool; in which the state of the art consists of scripts or occasionally analysis packages applied to data in isolated systems.
- This is the biggest category of users at Sage Bionetworks, providing us in-house validation and testing of Synapse as it evolves.
- The interpretation and analysis is a significant bottleneck in the advancement of cures, and one that is not improving even as improvements in data generation technology are proceeding at a rate faster than Moore's Law.

Synapse leverages a web service-based architecture in which a common set of services is accessed via different sets of client applications to support a growing set of use cases over time. The <u>Synapse web</u> <u>portal</u> is the collaborative environment in which scientists discover and share data, models, and analysis methods. Synapse's first analysis client is an integration with the R / Bioconductor statistical package allowing users to track analyses performed with published packages or custom scripts to complete their work.



Sage Web Portal

The <u>Synapse portal</u> is organized around projects, which any scientist can create and invite collaborators to join. These online workspaces then serve as the glue to help teams of researchers collaborate to solve complex scientific analysis problems. Additional capabilities to visualize data and interact with disease models through the web portal will be developed / integrated with over time. General web-based collaboration / project management functionality is useful but not unique to scientific projects; we expect to integrate with existing technologies in this area. The Sage Web Portal will provide:

- Ways to easily search and navigate through content relevant to their research interests. This will includes a combination of browsing, free text search, and structured queries to find relevant data, tools and projects.
- Ways for researchers to form projects to organize and track data analysis. Note that the portal is not intended to be the analysis tool itself, but rather to expose the provenance of each step in an analytical pipeline so that it is understandable to the rest of the project team.
- Curation tools to allow users to annotate and organize data. This will start as features directed towards Sage's dedicated curation team, but should evolve to support allowing the community to curate data.
- Facilities for connecting people with overlapping research interests. The web portal is not intended to be a social networking site; however integrations with social networking sites like Linked-in could be leveraged to help people connect on new projects.
- A framework for integrating and organizing the UI around a variety of tools added into the framework, conceptually similar to the way Facebook allows external developers to embed "apps" within Facebook's pages that access Facebook data.

A common follow-up activity to data analysis is mining the existing literature and a variety of public databases for more information on genes of interested uncovered by the analysis. In this area, there are a large number of potential commercial and open source solutions available to researchers including NextBio, Ingenuity, tranSMART, Gene Atlas etc. Replicating this functionality is outside the scope of Synapse, and we will look to integrate with one or more of these sorts of platforms.

Datasets Tools Networks People Projects							C Advanced Search			Datasets Tools Networks	People Pro	jects	Q #
ante > All Datasets							Invitation to Participate			Home > All Projects > Endersides Warburg Project > Network Generation Analysis			
All Datasets Says Bonetwish has established a catalog of datasets for use in integrative genomics and/sits and building protection computational disease models. The goal is to collide, custe, and host these datasets for use by the entire research commonly.							Do you know of or have you generated a dataset that you would like to have curated and quality controlled to Sage Bionetworks standards?			Network Generation Analysis			Access:
										Overview		Follow this analysis	Notes for this analysis 🔤 View A
TER LIST: Toy Keywords(s) Q Any Sample Size • All Species • All Tissues • All Diseases						All Diseases	II Add / remove columns			In this analysis, we generate a list of key drivers for the network model governing prostate cancer. The methodology is based on the Rosetta Bayesian network approach	Last modified b	Last modified by: Xudong Dai on 12-Apr/2011	Expression Normalization renan <u>Xurtono Dei</u> 12.Jup 2011 Gene List Beleotion nun <u>Xurtono Dai</u> 10-Feb-2011 Network Module nun <u>Xurtono Dai</u> 10-Feb-2011
taset Name	Layers	Number of Samples	Status	Species	Tumor / Tissue Type		Investigator	Created Or		* Read more	Public datasets used:	MSKCC Postale Canoer - OC4 pharotypes MSKCC Postale Canoer - ONV is <u>Compression Modula</u> Bayestan Hebron Chanaration	OK, ready to go. Xudong Dai 20-Jan-2011
KCC Prostete noer		261	Current	Human	Prostate	Cancer	Charles Sawyers	11-Apr-201	Memorial Slean * Kettering Cancer Center		Public tools used:		We need to build the priors for sample matching before . Jun 2hu 2b-Jan-2011
tuse Model of thinduced heroscierosis	FP	111	Current	Mouse	Liver	Metabolic Disease	Jake Lusis	11-Apr-20	UCLA		Public network: generated:	Warburg Cander Network	a
use Model of xually Descriptic heroscieratic sits	888	334	Current	Nouse	Mascle, Liver, Brain, Adipose	CVD	Jalos Lusis	11-Apr-20	UCLA	Analysis Select a step to view its details and resources			Ф Load in Ti ₩ Add a ste
umen Liver Cohort		517	Current	Human	Liver	CVD	Fred Guengrich/Steve Strom/Erin Schuetz		E Vanderbit University/ University of Pitsburg/SUudes Hospital	Step types Dataset Nomeization		MSKCC Prostate Cancer exon expression	
ercoanezus ck Mice		1900	Current	Mouse	Hippocampus, Lung, Liver	Multiple	FilmtMott	11-Apr-20	Oxford	Correlation		Expression Normalization	
icer Cell line B	BBBBBBBBBBBBB	649	Current	Human	Cell Line	Cancer	Richard Wooster	11-Apr-20	GlaxoSmithKline (GSK)	Network		v2 by Xudong D. 12-Apr-2011	
ivard Brain sue Resource tlar	828	803	Current	Human	Brain visual cortex, Brain cerebellum, Brain prefrontal cortex	Neurological Disease	Francine Benes/ Eric Schadt	11-Apr-20	Harvard Brain Tissue Resource Center/ Merck Research Laboratories		KCC Prostate icer Phenotypes		MSKOC Prostate Cancer: CNV
use Model of		350	Current	Mouse	Kidney cortex.	CVD	Eric Schedt	11-40-20	Herck Research	Survival Analysis		Coexpression Network Generation	Sample Matching

Current designs of the Synapse web portal showing interfaces for: Browsing hosted datasets in Synapse (left); and Viewing a step in an analysis pipeline (right).

Sage Repository Services

This extensible set of Synapse clients will need to access a variety of information including experimental data, statistical and network models, and algorithms. The variety of resource types managed by the Sage platform will require their own dedicated storage: analysis code will need to be in a software versioning system, raw experimental data will be stored as flat files, analyzed data could be in a relational database, and network data could be in a triple store. Data may be additionally fragmented geographically due to a variety of technical and non-technical requirements (e.g. dbGaP requires that sensitive human genetic data be shared via their own servers; many existing public biodata repositories are sufficiently large to be prohibitively expensive to host directly). Due to the pace of change of scientific data and requirements, there is a need to insulate calling applications from the specific details of how resources are discovered, identified and accessed. The Sage repository will provide a REST API for working with resources which may be biological data, networks, or algorithms via a URL following linked data principles¹. The benefit of this approach is the reuse of these services across a number of potentially growing classes of resources. This layer provides a single place for a variety of general-purpose platform features:

- Annotation Facilities for managing resource metadata associated with Sage resources that describe their structure and context. This includes leveraging controlled vocabularies or ontologies to ensure consistency across different resources and compliance with data standards.
- **Search / Indexing** Both structured and unstructured federated query mechanisms to find resources via indexes created by this layer².
- **Versioning** Object level version history, with relationships between resources tracked at the version level. There will also need to be a distinction between published resources ready to be reused and work in progress.
- Auditing A recording of the history of who did what to produce a particular resource, resulting in a high level history / work flow for projects run on the platform.
- Security Resource level control on user level access and guest level access that can evolve over time to reflect the changing nature of resource availability with project life cycle. This layer will leverage emerging standards (e.g. Open ID) to manage access to platform resources. Additionally, we have leveraged <u>Amazon's IAM</u> system to provide single point management of access to data stored in S3.
- **Governance** In addition to standard authentication / authorization issues, Synapse must help manage the release of human genetic information in a way that allows ethical oversight of researcher's behavior. Synapse provides a tiered data access structure that allows additional oversight of the process of sharing sensitive data. This process and design has been reviewed by Sage Bionetwork's IRB.

¹See <u>http://linkeddata.org/</u>

² Although a counter-argument could be made that just "Google searching" free text is good enough, talk to Atul Butte on this point.

Sage Analysis Services

Synapse's first analysis client is an integration with the R / Bioconductor statistical package which provides analysts a scripting language for statistical data analysis, and a library of commonly used algorithms for dealing with bioinformatics data. We expect additional analysis platforms (e.g. Galaxy or Matlab) to be supported over time. All analysis platforms interact with the Synapse system by calling the Synapse web service layer, which provides a light-weight high level API for storing information about analysis steps; in the case of R the actual script used to process the data is stored and versioned.

An emerging vision of cloud-computing is that data and the software that operates on it will mostly live on remote servers, accessed by people through a variety of mechanisms³. Instead of scientists moving large amounts of data around to use with local software applications running on local compute resources, Synapse should encourage scientists to upload analysis methods / tools, and run analysis on Synapse. There are a couple reasons for this: one is that the economics of the cloud model are becoming increasingly attractive and it will become increasingly rare for research teams to manage their own custom Linux cluster just so their scientists can do high performance computing⁴. An even more important reason is that the fundamental goal of the Sage Platform is to make sharing scientific data really happen. This won't happen by magic, the software must be designed with a "social interface"⁵ that strongly encourages people to reuse other people's work *and then open up the results of their work for others to reuse*. Scientists in general like to gain access to other people's work. Getting a scientist to go to a Sage Platform that contains a dataset (or analysis tool, or network model) that he already wants to work with will be about as hard as knocking a drunk off a tightrope with a baseball bat⁶. However, if that scientist chooses to happily download that dataset, run local analysis, and write his Nature paper, there will be a very strong chance that nobody will go to Synapse because nothing is in Synapse.

Of course running an analysis on Sage must be as easy and flexible as running analysis on a local machine, or it won't happen. The Sage analysis services must provide:

- **Data import / export** into commonly used analysis environments. A scientist should be able to work in R (or Perl, Python, Matlab, other specialty tool etc.) and load Sage data via a single call passing in the URI of the dataset.
- **Easily scaleable analysis** mechanisms like increasing the size / numbers of VMs are an option, as well as providing analysis written for parallelization frameworks like MapReduce.
- **Capabilities for managing publication of results** because there is a lot of experimenting and people probably don't want their colleagues looking at intermediate steps of debugging a new analysis routine. However, it's also pretty important that scientists don't just keep their own work private indefinitely while they go off to write their papers and grants.
- Ways to distribute cost Use of cloud services opens a number of ways in which the revenue needed to maintain the platform would grow with increasing use. Ideally funding can be found to provide free access to services to the scientific community, but there will need to be some

³In one example, <u>Tim O'Reilly discusses his cloud computing vision</u>. And yes, this is a bit consumer-focused and intentionally forward looking and it might not be reasonable to expect a high-throughput biologics platform to work the same way as your smart phone. But then again, we must heed O'Reilly's advice to build software for the world as it will exist in 5 years. ⁴ <u>Translational bioinformatics in the cloud: an affordable alternative</u> Dudley et al, Genome Medicine 2010, 2:51

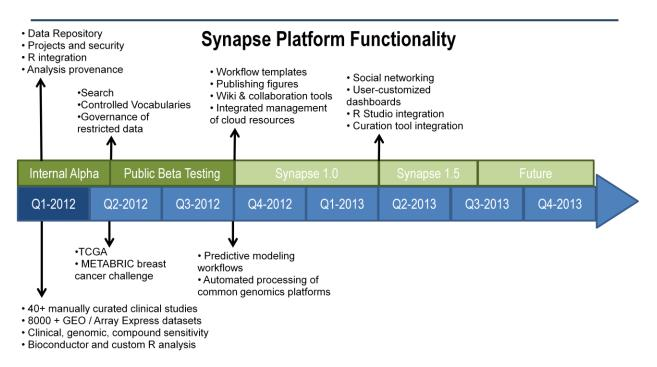
¹ Translational bioinformatics in the cloud: an affordable alternative Dudley et al, Genome Medic ⁵ http://www.joelonsoftware.com/articles/NotJustUsability.html

⁶ I know. But now you're paying enough attention to even read the footnotes.

mechanism for tracking individual's usage of the system, and probably charging at least heavy users for their loads. This applies to compute cycles, but may actually be even more critical to consider in the context of the storage / IO required to maintain large datasets or network models. Amazon, has <u>Flexible Payment</u> and <u>DevPay</u> services that are designed to allow other organizations to build applications on top of Amazon web services, and bill users for their usage⁷.

Release Plan

The Sage platform team is has been engaged in internal alpha testing, leading to a planned public beta by April 2012.



Synapse Roadmap

Data / Analysis Capabilities

⁷These organizations are free to charge any price, or none at all, for their "value-add" services